

Edexcel Chemistry A-level

Topic 16: Kinetics II

Detailed Notes

This work by PMT Education is licensed under CC BY-NC-ND 4.0







Rates and Rate Equations

The rate of a reaction shows how fast reactants are converted into products. It depends on the **concentrations** of the reactants and the **rate constant**. The rate of reaction is given by the rate equation:

$\label{eq:A+B} \begin{array}{l} \rightarrow \mathbf{C} \\ \text{Rate} = \mathbf{k}[\mathbf{A}]^m[\mathbf{B}]^n \end{array}$

The constants m and n show the order of the reaction with respect to that species. This means that different species can have more of an effect on the rate of reaction than others. The values m and n can be 0, 1 or 2 - corresponding to zero order, first order or second order.

The **total order** of reaction for this chemical reaction can be found as the **sum** of the separate orders.

Total order = m + n

Rate Constant (k)

The rate constant for a reaction is constant when the reaction **temperature is constant**. The rate constant relates the concentrations of the species that affect the rate of a reaction to the overall rate of reaction.

The rate constant, k, can be calculated by **rearranging the rate equation** for that reaction. It has **varying units** depending on the number of species and their orders of reaction. This can be found by **substituting the units** into the rearranged equation and **cancelling**.

$$k = \frac{Rate}{[A]^{m}[B]^{n}}$$

Orders of Reaction

The orders of reaction (that you need to know about at A-Level) go from **zero to second order**. This means that changing the concentration of reactants can have different effects on the whole reaction:

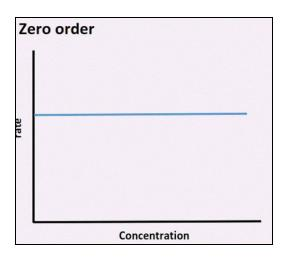
🕟 www.pmt.education





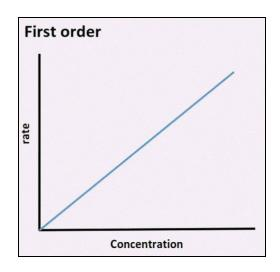
Zero Order

- The concentration of this species has **no impact** on rate.
- Shown on a rate-concentration graph as a horizontal line.
- Rate = k



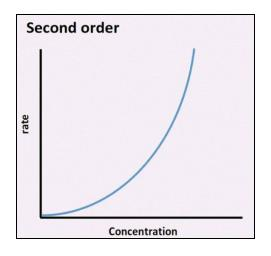
First Order

- The concentration of the species and the rate are **directly proportional**.
- Doubling the concentration doubles the rate.
- Rate = k[A]



Second Order

- The rate is proportional to the concentration squared.
- Doubling the concentration will increase the rate by **four times**.
- Rate = k[A]²



▶@()○PMTEducation

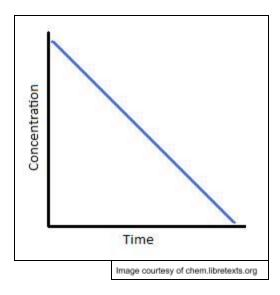




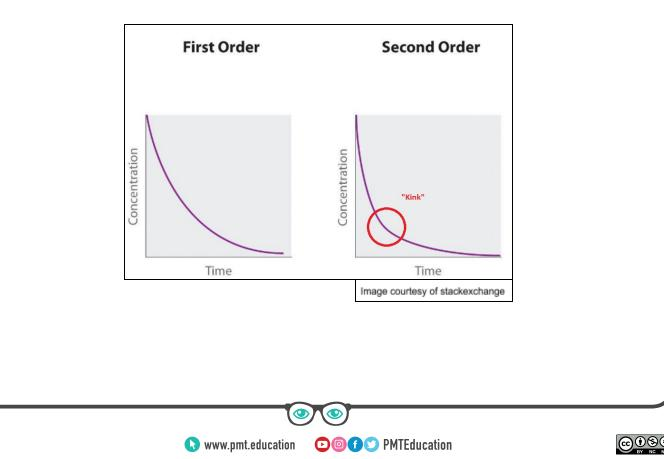
Concentration-Time Graphs

Reaction orders can be worked out by using **rate-concentration** graphs as shown above, but they can also be determined from the shapes of **concentration-time** graphs. These graphs can be generated by **continuously monitoring** the concentration of reactants during an experiment.

The concentration-time graph for a zero order reaction is linear:



The concentration-time graphs for first order and second order reactions are **curved**:





Initial Rates

Using the initial rate of reactions is one way the order of a reaction can be determined. This involves **varying the concentrations** of reactants and measuring the **initial rate** of the reaction.

Doubling the concentrations of zero, first and second order reactants would have the following effects:

- Zero order No change to the initial rate.
- First order Initial rate doubles.
- Second order Initial rate quadruples (2²).

Example

Trial	Initial [A] (mol dm ⁻³)	Initial [B] (mol dm ⁻³)	Initial [C] (mol dm ⁻³)	Initial rate (mol dm ⁻³ s ⁻¹)
1	10	10	10	40
2	20	10	10	80
3	10	20	10	40
4	10	10	20	160

From this data, you can deduce that:

- A is a first order reactant
- B is a zero order reactant
- C is a second order reactant

This would give the rate equation: $Rate = k[A][C]^2$

Half-life

Half-life $(t_{1/2})$: The time taken for the initial concentration of the reactants to decrease by half.

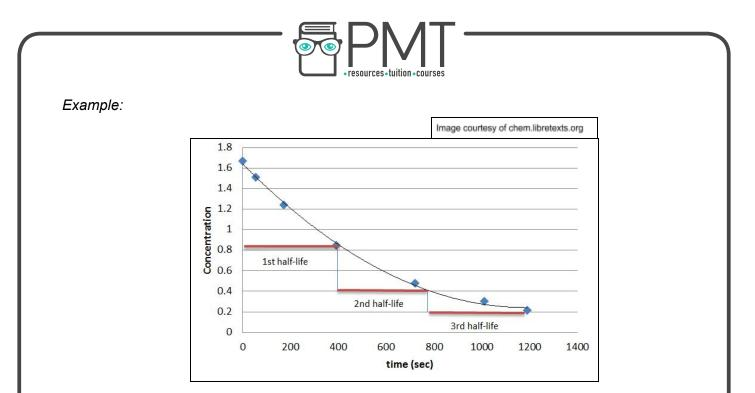
The half-life can be found from a **concentration-time graph**. The overall order of a reaction affects how the length of the half-life changes over the course of a reaction.

First Order Reaction

In a first order reaction, the half-life of a reaction is **constant** throughout the reaction. So the time taken for the reactant concentration to go from 100% to 50% is the same as the time taken for the reactant concentration to go from 50% to 25%, and so on.

🕟 www.pmt.education





Experimental Techniques

There are various experimental techniques that can be used to obtain rate data for reactions. This allows for the calculation of the **overall order** of reaction and the rate of reaction at **given times**.

The two general ways this can be investigated is by:

- Measuring the change in a **reactant** mass or concentration over time.
- Measuring the change in a **product** mass or concentration over time.

Collecting this raw data allows you to generate a **concentration-time graph**, **mass-time graph** or **volume-time graph**, which can then be used to calculate the **rate of reaction**. Varying the concentration of reactants and their effects on the rate can also be used to find reactant orders and the overall order of reaction.

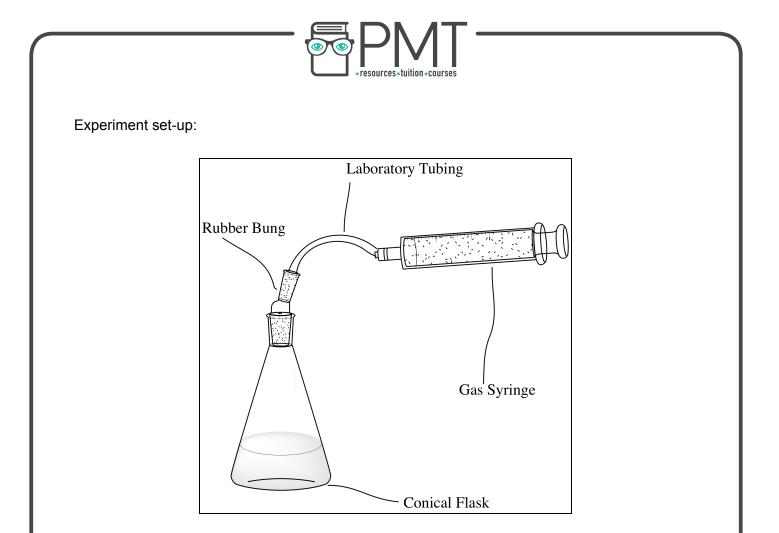
Mass Change

If a **gas is produced** by a reaction, then the mass of the reaction mixture will **decrease** as the reaction proceeds. Plotting a mass-time graph and drawing a tangent to the curve can be used to find the rate of reaction.

Volume of Gas Evolved

If a **gas is produced** by a reaction, the rate of reaction can be found by **measuring the volume** of **gas** produced over the course of the reaction, and plotting a graph of volume evolved against time. A **gas syringe** or an **underwater** upside down measuring cylinder can be used to collect the gas.





Titration

Small samples of a reaction mixture can be **removed** at **regular intervals** throughout a reaction. These samples can then be **titrated** to determine the **concentration** of a given reactant or product at that time. A concentration-time graph can then be plotted.

Colorimetry

Colorimetry can be used to determine the rate of reaction for a reaction that involves the **formation or depletion** of a **coloured species**. A colorimeter is a device that measures the amount of light that is **absorbed** by a solution. The amount of light absorbed by the solution is proportional to the **concentration** of the coloured species.

In a colorimetry experiment, a **calibration curve** is often generated. This involves using a **colorimeter** to measure the absorbance of solutions of **known concentrations**, from which a calibration curve is plotted.

Then, throughout the experiment, the absorbance of samples from the reaction mixture can be measured and the **calibration curve** used to convert the absorbance readings into concentration values. A **concentration-time** graph can then be plotted.





Example: Iodination of propanone

The acid catalysed reaction of propanone and iodine can be monitored using colorimetry.

 $\mathrm{CH_3COCH_3} + \mathrm{I_2} \rightarrow \mathrm{CH_3COCH_2I} + \mathrm{H^+} + \mathrm{I^-}$

The initial solution is **brown** in colour due to the **iodine** present. As the iodine is used up in the reaction, the colour of the solution changes from **brown** to **orange**, to **yellow** and finally to **colourless**. The concentration of iodine can be found by continually taking samples of the reaction mixture and measuring the absorbance using a **colorimeter**.

The Rate Determining Step

Not all stages of a reaction occur at the same rate, but the overall rate is **determined by the slowest step** of the reaction. Therefore, the rate equation contains all the species involved in the stages up to and including the rate determining step.

This means that the rate determining step can be identified from a reaction sequence by looking at which steps include the species in the rate equation. The rate determining step can also be used to **predict the mechanism** for the reaction.

Example:

 Image courteey of The Student Room

 rate = $k[NO]^2[O_2]$

 (iii)
 Using the rate equation, a scientist suggested a mechanism for the reaction which consisted of the two steps shown below.

 Step 1
 NO + NO \rightarrow N₂O₂

 Step 2
 N₂O₂ + O₂ \rightarrow 2NO₂

In this question, step 2 would be the rate determining step as all the reactants of this step are in the rate equation given at the start.

When constructing a reaction mechanism, the **powers in the rate equation** indicate the number of molecules of each substance involved in the slowest step. Any **intermediates** generated in the slowest step must be reactants in another step as they are **not present** in the balanced overall equation.





Example mechanism:

Nitrogen dioxide and carbon monoxide react to form nitrogen monoxide and carbon dioxide:

$$NO_2(g) + CO(g) \rightarrow NO(g) + CO_2(g)$$

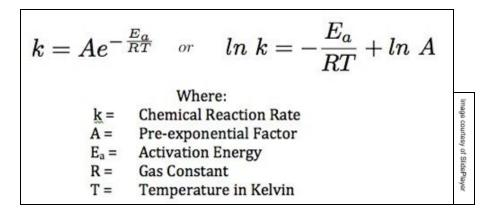
The rate equation for this reaction is: rate = $k[NO_2]^2$

- From the rate equation, the reaction is zero order with respect to CO(g) and second order with respect to NO₂(g).
- 2 molecules of NO₂ are in the rate-determining step

1 st step	$2NO_2(g) \rightarrow NO(g) + NO_3(g)$	(slow)
2 nd step	$NO_3(g) + CO(g) \rightarrow NO_2(g) + CO_2(g)$	(fast)
Overall	$NO_2(g) + CO(g) \rightarrow NO(g) + CO_2(g)$	

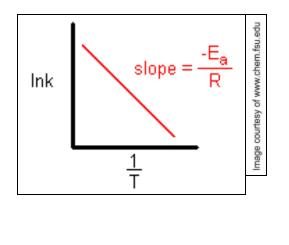
The Arrhenius Equation

The Arrhenius equation shows how the rate constant *k* and temperature are related **exponentially**:



It is a very useful equation and the **logged form** can be used in the form 'y = mx + c' to show the relationship graphically. On a graph of ln(k) against 1/T, the gradient is **negative and constant** and the y-intercept is ln(A):

This shows how the activation energy (the minimum energy required for two particles to react) for a reaction can be found graphically using experimental methods and data.







$S_{\scriptscriptstyle N} 1$ and $S_{\scriptscriptstyle N} 2$ of Halogenoalkanes

 S_N1 and S_N2 are types of nucleophilic substitution reactions. The S_N1 mechanism occurs in two steps whereas the S_N2 reaction occurs in one.

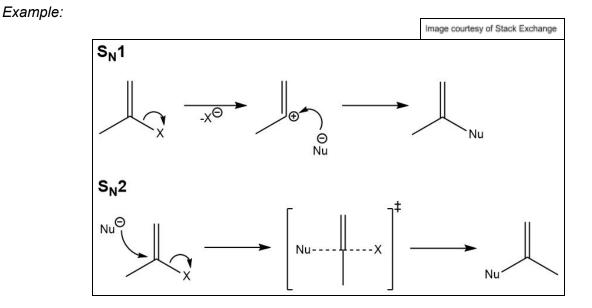
Mechanisms

In S_N 1 reactions, the **leaving group (X) leaves first** and then in the second step the nucleophile attacks the **carbocation** formed. The first step which forms the carbocation intermediate is the rate determining step so the rate equation for S_N 1 reactions includes the concentration of the **halogenoalkane only**.

Rate = k [Halogenoalkane]

In S_N^2 reactions, the leaving group (X) leaves while the nucleophile attacks the molecule. Because these steps occur simultaneously and this is the only step in the mechanism, this is the rate determining step. Therefore, the rate equation includes **both** the concentration of the **halogenoalkane** and the concentration of the **nucleophile**.

Rate = k [Halogenoalkane] [Nu:]



Reaction Rates

The rate of $S_N 1$ reactions depends on the **stability** of the **carbocation intermediate**. Therefore, **tertiary halogenoalkanes** react the **fastest** in $S_N 1$ reactions since tertiary halogenoalkanes are the most stable. The rate of $S_N 2$ reactions depends on how easily the nucleophile can **access** the carbon attached to the leaving group (X). Therefore, **primary halogenoalkanes** react the **fastest** in $S_N 2$ reactions since there are smaller groups surrounding carbon attached to the leaving group.

▶ Image: Contraction Description

